

Fuel consumption and CO<sub>2</sub> figures are obtained for comparative purposes and are strictly generated in accordance with Testing Directive 93/116/EC; they are designed to maintain strict comparability and may not be representative of real-life driving conditions. Factors such as driving style, weather and road conditions may also have a significant effect on fuel consumption. For further information, please visit www.vca.gov.uk

This brochure is a publication of Chrysler Group LLC. All product illustrations and specifications are based upon current information at the time of publication approval. Chrysler Group LLC reserves the right to make changes from time to time, without notice or obligation, in prices, specifications, colours, materials, and to change or discontinue models, which are considered necessary to the purpose of product improvement or for reasons of design and or marketing. Jeep, is a registered trademark of Chrysler Group LLC.

Jeep Marketing: JGCMY14 Published July 2013

240 Bath Road, Slough, Berkshire SL1 4DX jeep.co.uk Printed in the EU



### THE NEW JEEP GRAND CHEROKEE

### INNOVATION THROUGH EVOLUTION.

The New Jeep<sub>®</sub> Grand Cherokee has taken innovation one step further; to deliver a vehicle with even more seductive lines, even more competitive and ecological performance, and innovative technology. Take a look, the New Jeep<sub>®</sub> Grand Cherokee. Now evolved.



# INNOVATION IN EVERY LINE.

Discover a design that has never been explored before. Elegant yet assertive, sinuous yet strong. nothing is as it was. Front and rear bumper design, new Bi-Xenon front headlights with LED DRL (daytime running lights) and new alloy wheels, so much to appreciate from every angle.

### DOMINATE THE SCENE FROM EVERY ANGLE.









The rear design features new taillamps with signature LED lighting, a larger spoiler and a brand new tailgate to offer improved rear visibility. The New Grand Cherokee's premium styling treatments include a new front grille and fascia design that adds a new attitude to the classic Jeep lines. HID headlamps with signature LED accent and daytime running lights enhance the strong appearance. Plus, it boasts a new eye-catching array of wheel designs from 18" to 20". A design that speaks of innovation, without having to shout.



# INNOVATION IS PRESTIGE TAKEN TO THE NEXT LEVEL.

he New Jeep<sub>®</sub> Grand Cherokee features a more sumptuous and inviting interior. Exemplified by the Summit version, featuring Natura Plus leather-trimmed ventilated seats, edge welting, premium Alcantara headliner and exotic open-pore wood trim. On all versions, the quality of comfort on the New Jeep<sub>®</sub> Grand Cherokee will exceed your every expectation.



Interior shown by special order only.

# THE VALUE OF EVOLUTION.









The Jeep<sub>®</sub> commitment to excellence can be seen in every little detail. The new Natura Plus seats and the quality of the stitching, the CommandView<sup>®</sup> Sunroof, the new steering wheel with leather and wood finishing and colour coordinated driver display, epitomise the New Jeep<sub>®</sub> Grand Cherokee's sense of style.





# INNOVATION IN MOTION.

Evolving means becoming more efficient and responsible. The New Jeep $_{\odot}$  Grand Cherokee, thanks to its new 8-speed automatic transmission, offers a new driving experience: with smoother and quicker gear shifting, improved acceleration, while fuel consumption and  ${\rm CO}_2$  emissions are reduced. Fully electronic, the 8-speed automatic transmission features shift-on-the-fly map changing, with manual shifting capability through its steering-wheel mounted paddle controls.

### IMPROVING EFFICIENCY THROUGH INNOVATION

nnovation means the New Jeep<sub>®</sub> Grand Cherokee has a superior efficiency to give you a more sensible, better driving experience. All engines feature the new 8-speed automatic transmission.

#### **NEW 3.0 V6 MULTIJET II DIESEL**

The New Jeep<sub>®</sub> Grand Cherokee's 3.0 Multijet II diesel engine delivers the power you need to climb, tow and go anywhere with confidence. With full command of 247 Bhp and 570 Nm of torque, this strong performer provides a huge surge of towing strength. The advanced technology of Multijet II Common-Rail injection works to help deliver a smooth and quiet ride on or off road. The 3.0-litre powertrain is also offered in a low-output version, delivering 188 Bhp at 4,000 rpm and 440 Nm of torque across 1,600 - 2,800 rpm.



#### 6.4L V8 HEMI®

The New Jeep<sub>®</sub> Grand Cherokee SRT is powered by the powerful 6.4L HEMI<sup>®</sup> V8 engine, fitted with Fuel Saver Technology. This powerful engine delivers 461 Bhp and 624 Nm of torque and ensures Grand Cherokee SRT's benchmark performance of 0-62 mph in 5 seconds, top speed of 160 mph. and braking from 62-0 mph in 35m.

#### **ECO MODE**

This new feature constantly works to maximise your fuel economy by automatically modifying the shift schedule of the 8-speed transmission and torque converter to gain more efficiency than ever before. The Multi-View Display in your instrument panel can inform you of just how efficiently Eco Mode is performing every mile along the way.





### SELEC-TERRAIN® TRACTION SYSTEM.







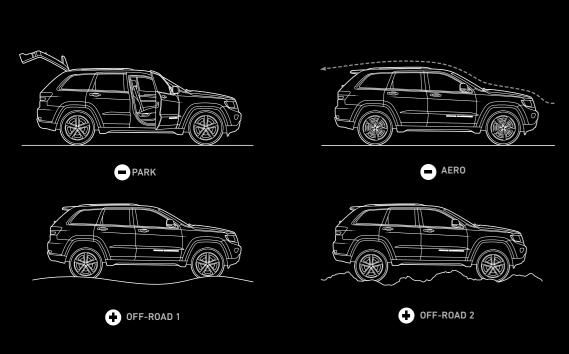


Maintain a sure-footed grip on any driving surface. With five selectable settings, including a hassle-free Auto Mode, it gives you ultimate driving confidence by coordinating 12 different vehicle management systems,



including throttle control, transmission shifting, transfer case, traction control, and Electronic Stability Control. Refined for optimal performance: choose from Sand, Mud, Auto, Snow and Rock. In Auto, Selec-Terrain® does all the work, automatically adjusting the vehicle dynamics to best suit all terrains.

# QUADRA-LIFT™ AIR SUSPENSION SYSTEM.







It allows the driver to raise the New  $Jeep_{\odot}$  Grand Cherokee body to an impressive ground clearance of 280mm above rocks and snow banks, or to lower it 40mm for easier entry, exit and loading. Ground clearance can be adjusted to five levels: Normal ride height (NRH), Off Road 1, Off Road 2, Park Mode and Aero Mode.



# INNOVATION MEETING EVERY EXPECTATION.

The New Jeep<sub>®</sub> Grand Cherokee has developed a far better way to enhance two essential senses of the driver: sight and hearing. Evolution that allows you to discover more and improve your driving experience.



### PERSONALISED INSTRUMENT CLUSTER.















he new customer-configurable 7" multiview driver display with leading-edge TFT technology, standard on all trims, lets you tailor your personal settings and graphics. Detailed vehicle information, ranging from a speed gauge, navigation system, Selec-Terrain® system, Quadra-Lift® system and more, are integrated into the advanced, colour-coordinated cluster.

### INNOVATION MEETS INTERACTION.

Technology on board the New  ${\sf Jeep}_{\scriptsize \odot}$  Grand Cherokee has evolved: everything is under control, thanks to the 8.4" display.

# THE UCONNECT™ SYSTEM, NOW EVOLVED [4]

The new Uconnect™ system features a massive 8.4" touchscreen as well as dial controls for complete access to all functions, including climate and radio settings. Bluetooth® connectivity allows for streaming audio and voice commands. Also includes: USB port, SD card reader, DAB Radio and premium Navigation with 3D graphics.

### CLIMATE CONTROL VIA UCONNECT™

Create a comfortable cabin using the heating and ventilation controls on the 8.4" touchscreen or with voice operation without ever taking your hands off the wheel.





#### HARMAN KARDON® PREMIUM AUDIO

Prestige in audio craftsmanship is reflected in the 
The Alpine® Surround Sound System is standard on premium system that comes as standard with the New Jeep Grand Cherokee Summit and SRT. This massively powerful system employs 19 GreenEdge speakers with subwoofers and an 825 watt amplifier, delivering everything an audiophile requires for the replication of sound to the highest of standards.

### BLU-RAY™ SEATBACK VIDEO SYSTEM


Two 9" VGA high-resolution screens are integrated into the seatbacks, ready to entertain rear-seat passengers. The system can play standard DVDs and Blu-Ray discs, and includes independent HDMI and RCA inputs for each screen. It includes two sets of wireless headphones.

Late availability

#### ALPINE® PREMIUM AUDIO

Limited and Overland. This premium audio system utilises a high-powered 12-channel, 506 watt amplifier, powering nine speakers and a subwoofer, optimally placed throughout the cabin.

- Nine 25mm GreenEdge High Efficiency Tweeters
- Five 90mm GreenEdge High ♣ Efficiency Unit Mid-range
- Two 160mm GreenEdge High Efficiency Unit Mid-Woofers
- Two 6x9 inch High Efficiency
- One 10 inch High Efficiency Subwoofer









# WITH INNOVATION COMES CONFIDENCE.

nnovation brings with it peace of mind. The strength of it's reinforced structure means the New Jeep<sub>®</sub> Grand Cherokee is engineered to perform confidently in every condition.

#### ELECTRONIC STABILITY CONTROL ESC [1]

A vehicle-wide network of safety sensors helps maintain control, providing instant aid should they detect you're veering off your intended path. ESC coordinates Electronic Roll Mitigation (ERM), antilock brake system (ABS) and Brake Assist, all-speed traction control, and Trailer Sway Control (TSC), bringing them into action when needed.

#### A SECURE AIR BAG SYSTEM (6)

Your sense of security is complete with the New Jeep<sub>®</sub> Grand Cherokee's all-around air bag system. Full-length side curtain, seat-mounted side thorax, driver kneebag and advanced multistage front air bags all work together to help provide protection.

#### ADAPTIVE CRUISE CONTROL (ACC) (2)

Take the guesswork out of keeping a safe distance from the car ahead when motorway driving. The available ACC automatically adjusts cruising speed to maintain a preset distance between your Grand Cherokee and the vehicle in front of you.

#### ADAPTIVE HEADLAMPS

They follow your lead as you turn the wheel, illuminating curves in the road ahead. Adaptive Headlamps can reveal what was once hidden. Headlamp washers keep your lenses free of debris. Standard Signature LED lights offer exceptional daytime visibility.

#### TRAILER SWAY CONTROL (TSC)

Crosswinds and traffic hold no sway over you and your payload. As part of ESC, TSC helps keep you and whatever you are towing safely on course.

#### SELEC-SPEED™ CONTROL

A sense of adventure comes naturally to those living in the world of Jeep<sub>®</sub>. Here, capping the top of a tough hill is a birthright. However, smoothly navigating steep inclines can be a daunting endeavor. Engage Selec-Speed™ Control on the Selec-Terrain® dial of your 4WD Grand Cherokee, and you'll climb and descend in greater safety. Combines Hill Ascent Control and Hill Descent Control into one incredibly capable feature.

### RAIN-SENSING WIPERS AND RAIN BRAKE SUPPORT

Storm clouds hold little influence over your daily drive. Front wipers activate when raindrops are detected, and a smart brake system helps dry the brake discs when it's wet.

#### ELECTRONIC ROLL MITIGATION (ERM)

As an extension of Electronic Stability Control (ESC), ERM employs ESC sensors to anticipate potential risk situations. If things get rough, ERM takes immediate action to help you maintain stability and remain under control.

# BLIND SPOT MONITORING (7) AND REAR CROSS-PATH DETECTION SYSTEM

These available systems constantly monitor the space between you and other vehicles. When a side or rear blind spot is encroached, you're notified via illuminated icons on your wing mirrors or by an audible warning.

#### SENTRY KEY® ENGINE IMMOBILISER

A unique, embedded key code matched only to your vehicle helps to keep your New Jeep $_{\odot}$  Grand Cherokee safely where it belongs.

#### PARKVIEW® REAR BACK-UP CAMERA (5)

Back out safely with grace. These systems help bring previously hidden rear objects to your attention, either on-screen or with an audible warning, in good time to react. Standard from Limited and above.

# FORWARD COLLISION WARNING WITH CRASH MITIGATION: [8]

This device uses radar sensors to check whether you're approaching the car in front too rapidly and, if necessary, sends a signal to you so that you can intervene to avoid a collision. FCW is now updated to brake automatically. What's more, the Advanced Brake Assist (ABA) cooperates with the system, to increase the braking and avoid or mitigate the impact.

# PARKSENSE FRONT AND REAR PARK ASSIST SYSTEMS (5)

New Jeep<sub>®</sub> Grand Cherokee's available Front Park Assist system helps you manoeuvre into parking spots by detecting objects in front of the vehicle and providing an audible warning when your proximity is too close for comfort for you and other drivers. When a side or rear blind spot is encroached, you're notified via illuminated icons on your wing mirrors or by an audible warning.



### INNOVATION LEADS TO ADVENTURE.

reedom means choosing an uncompromising way to reach your dream.

That's why today's New  $Jeep_{\odot}$  Grand Cherokee's range is even more complete, born ready to fulfill any desire and expectation of an evolved driver.





### GRAND CHEROKEE LAREDO.

# A REMARKABLE EXPERIENCE.

nnovation comes as standard: that's why the Laredo version features all the technology and the performance you expect from a superior SUV. The exterior of the New Jeep<sub>®</sub> Grand Cherokee Laredo is identified by body-colour wing mirrors and door handles, chrome highlighted grille and the new signature tail lamp design. Laredo rides on 18" alloy wheels.

### GRAND CHEROKEE LAREDO.



MOROCCO BLACK

### STANDARD

- 188 BHP
- 8 speed automatic transmission
- 18" polished aluminium wheels
- Bi-Xenon HID Headlamps with LED DRL (Daytime Running Lights)
- Power 8 way driver and 6 way passenger seat
- Keyless enter-n-go
- Tyre pressure monitoring display
- Automatic headlamps and rain sensor
- Rear view autodimming mirror and power folding mirrors
- UConnect™ 8,4" Radio with Bluetooth®, DAB and voice command
- Quadra-Trac™ II 4WD system

#### WHEELS

• 18" Alloy Wheels



### COLOURS







**Bright White** 

Billet Silver

**Granite Crystal** 



Brilliant Black



### GRAND CHEROKEE LIMITED.

# PASSION FOR EXCELLENCE FINDS PURPOSE.

Pursuit of innovation raises the bar of expectations: The Limited version features fine finishing, with all the substance a Jeep<sub>®</sub> driver needs. Luxurious leather-trimmed seating adds plush comfort. Limited's parking systems give greater peace of mind. Chrome door handles, dual Chrome exhaust tips and lower front and rear fascia with chrome insert give it a distinctive, purposeful appearance.

### GRAND CHEROKEE LIMITED.



### STANDARD

#### INCLUDES EVERYTHING ON LAREDO, PLUS:

- 247 BHP 3.0 litre diesel
- Leather Trimmed seats
- Heated seats (1st and 2nd row)
- Park sense front and rear
- ParkView™ Reversing Camera with Dynamic grid
- Power tailgate
- Memory package (radio, driver's seat, door mirrors)

### WHEELS

• 18" Alloy Wheels



### COLOURS







**Bright White** 

Billet Silver

Deep Cherry Red





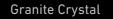


Black Forest Green



Maximum Steel







**Brilliant Black** 



### GRAND CHEROKEE LIMITED+.

# AN ADDED DIMENSION.

The UK exclusive Limited Plus version brings the benefit of the class defining 8.4" colour screen to life with the next generation Smartouch 3D Satelitte Navigation system. The system offers state of the art technology, including TMC updates, voice recognition and 3D landmarks. 20" alloy wheels, sports suspension, performance brakes and premium styling. Brings Limited Plus into a different dimension.

### GRAND CHEROKEE LIMITED+.



### STANDARD

#### INCLUDES EVERYTHING ON LIMITED, PLUS:

- Anti-lock 4-wheel disc performance brakes
- Sports suspension
- Uconnect 8.4" smartouch navigation system
- 265/50R20 BSW 3 season performance tyres
- 20" 5-Spoke alloy wheels

### WHEELS

• 20" 5-Spoke Alloy Wheels



### COLOURS







**Bright White** 

Billet Silver

Deep Cherry Red




True Blue





Black Forest Green











**Granite Crystal** 

**Brilliant Black** 

MOROCCO BLACK



### GRAND CHEROKEE OVERLAND.

# BEYOND EVERY EXPECTATION.

Overland features great 4x4 capability, excellence in finishing and class defining technology.

Today, Overland carries prestigious enhancements that take it to new heights of comfort and luxury. A long list of standard and optional features come together to distinguish the name of Overland once again.

### GRAND CHEROKEE OVERLAND.







# MOROCCO BLACK Standard

### VESUVIO BROWN/BLUE

Available on special order only.

Please contact your local dealer. Some exterior colours an not available with certain special order interiors

### NEPAL BEIGE

Available on special order only.

Please contact your local dealer. Some exterior colours are not available with certain special order interiors.

#### STANDARD

#### INCLUDES EVERYTHING ON LIMITED+, PLUS:

- 20" polished aluminium wheels
- Nappa leather trimmed seats and ventilated front seats
- Leather trimmed instrument panel
- Quadra-Lift® air suspension
- Quadra Drive® II 4WD system
- Dual pane Panoramic sunroof
- Uconnect<sup>™</sup> 8.4" Radio Nav with DAB technology

#### WHEELS

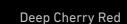
• 20" 5-Spoke Alloy Wheels



### COLOURS



**Bright White** 





True Blue



Billet Silver

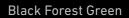


**Granite Crystal** 



Brilliant Black







Maximum Steel



### GRAND CHEROKEE SUMMIT

# UNCOMPROMISING PRESTIGE.

Authentic innovators always aim for the top: Summit is the most complete version that features all the best of the Jeep<sub>®</sub> experience. It achieves premium status by delivering an experience that is truly first-class. With an extensive list of inviting features. Summit owns this benchmark of exclusivity.

### GRAND CHEROKEE SUMMIT



MOROCCO BLACK
Standard



GRAND CANYON BROWN

Available on special order only.

Please contact your local dealer. Some exterior colours are not available with certain special order interiors.

#### STANDARD

#### INCLUDES EVERYTHING ON OVERLAND, PLUS:

- 20" twin 5 spoke Polished wheels with Satin clear coat
- Natura Plus leather trimmed seats
- Alacantra premium headliner
- Adaptive Bi-Xenon HID headlamps
- Harman Kardon® 19 speakers with subwoofers and 825W amplifier
- Adaptive Cruise Control, FCW with Crash mitigation and Blind spot monitoring

### WHEELS

• 20" Double Spoke Alloy Wheels



### COLOURS



Deep Auburn

Granite Crystal



Deep Cherry Red



**Bright White** 



Brillant Black Crystal



### GRAND CHEROKEE SRT.

### THE BEAST HAS EVOLVED.

The 2014 Grand Cherokee SRT delivers more of everything you expect from the king of SUVs. It delivers in a big way. Power, luxury, function and style. For the Grand Cherokee SRT it is the 8-speed automatic transmission that delivers power from the 6.4L HEMI® engine to the ground through a fully electronic automatic mode or through redesigned steering-wheel paddle controls for manual shifting. The new package delivers quicker shift speeds thanks to closer gear ratios and the ability to keep the HEMI V8 in the sweet spot of its power band longer. When starting the New Grand Cherokee SRT, you start with the best-handling Jeep® vehicle ever, capable of .90 g skid pan results and braking from 62-0 MPH in 35m. That's just the beginning. Selec-Trac® allows five dynamic settings from Auto to Sport and Track Mode, where 70% of the HEMI® engine's torque is transferred to the rear wheels for a more rewarding on-track experience.

### GRAND CHEROKEE SRT.



TORQUE LEATHER

### STANDARD

#### INCLUDES EVERYTHING ON OVERLAND, PLUS:

- 6.4L HEMI® V8 engine
- 461 BHP @ 6250 rpm
- 624 Nm of torque @ 4100 rpm
- All new launch control
- 8-speed automatic transmission
- Pirelli P Zero 295/40 ZR20 tyres

### WHEELS

• 20" Black vapour chrome SRT Alloy Wheels



### COLOURS



**Bright White** 



**Granite Crystal** 



Deep Cherry Red



Billet Silver



Maximum Steel



**Brilliant Black** 

# TECHNICAL SPECIFICATIONS

| ENGINE                                  | 3.0 CRD V6 LAREDO (188 Bhp)   | 3.0 CRD V6 LIMITED & LIMITED<br>PLUS (247 Bhp)  | 3.0 CRD V6 OVERLAND (247 Bhp)  | 3.0 CRD V6 SUMMIT (247 Bhp) | 6.4 V8 HEMI SRT   |  |  |
|---|-------------------------------|---|--|-----------------------------|---|--|--|
| Configuration                           |                               | <u> </u>  | <br> 6   |                             | V8  |  |  |
| Cubic capacity (cc)                     |                               |   | 787  |                             | 6417  |  |  |
| Valves                                  |                               |   | 24   |                             | 16  |  |  |
| Bore x stroke (mm)                      |                               | 83  | x92  |                             | 103.9X94.5  |  |  |
| Compression ratio                       |                               | 16  | .5:1   |                             | 10.9 : 1  |  |  |
| Fuel type                               |                               | Die   | esel   |                             | Petrol  |  |  |
| Fuel system                             | Direct inj                    | jection, sequential with pilot inject   | Sequential, multi-port<br>electronic, returnless   |                             |   |  |  |
| Max. power - kw (Bhp) @ rpm             | 140 (188) ര 4000              |   | 184 (247) @ 4000   |                             | 344 (461) @ 6250  |  |  |
| Max. torque - nm @ rpm                  | 440 @ 1600-2800               |   | 570 @ 1800   |                             | 624 @ 4100  |  |  |
| TRANSMISSION                            |                               |   |  |                             |   |  |  |
| Gearbox 8-Speed automatic               |                               |   |  |                             |   |  |  |
| SUSPENSION                              |                               |   |  |                             |   |  |  |
| Front                                   |                               | t (sla), coil springs, twin-tube<br>-bers, front stabiliser bar                                 | Short/long arm independent<br>spring-over shock absor  |                             | Bilstein adaptive damping<br>suspension, short/long arm<br>independent (sla), coil springs,<br>front stabiliser bar |  |  |
| Rear                                    | twin-tube shocks, aluminium l | suspension, coil spring with<br>lower control arm, independent<br>per/toe), rear stabiliser bar | Bilstein adaptive damping<br>suspension, multi-link<br>independent rear suspension,<br>coil spring with aluminium<br>lower control arm, independent<br>upper links (tension/camber/<br>toe), rear stabiliser bar |                             |   |  |  |
| STEERING                                |                               |   |  |                             |   |  |  |
| Туре                                    |                               | <u> </u>  | steering. Electric Hydraulic Powe  | r Steering (EHPS) pump      |   |  |  |
| Overall ratio                           |                               |   | 69:1   |                             | 17.5 : 1  |  |  |
| Steering turns (lock to lock)           |                               |   | 625  |                             | 3.396   |  |  |
| Turning circle (kerb to kerb in metres) |                               | 11  | 11 625   |                             |   |  |  |

|  | 3.0 CRD V6 LAREDO (188 Bhp) | 3.0 CRD V6 LIMITED & LIMITED   | 3.0 CRD V6 OVERLAND (247 Bhp)     | 3.0 CRD V6 SUMMIT (247 Bhp)   | 6.4 V8 HEMI SRT               |  |  |  |  |  |
|--|-----------------------------|--|-----------------------------------|---|-------------------------------|--|--|--|--|--|
| BRAKES   |                             | PLUS (247 Bhp)   |                                   |   |                               |  |  |  |  |  |
| Front  | 350 mr                      | n x 32 mm ventilated discs with 48   | mm two-piston floating calliper w | -piston floating calliper with abs  380 mm x 34 mm ven discs with fixed 6 pisto (36,40,42 mm) with aluminium block ho |                               |  |  |  |  |  |
| Rear   | 330 mm                      | 350 mm x 28 mm ve discs with 48 mm single-piston floating calliper with abs (28, 32 mm) with aluminium block h |                                   |   |                               |  |  |  |  |  |
| DIMENSIONS                                       |                             |  |                                   |   |                               |  |  |  |  |  |
| Height - max. (mm) (top of antenna)              | 1802                        | 1802   | 1792                              | 1792  | 1749                          |  |  |  |  |  |
| Length (mm)                                      | 4828                        | 4828   | 4828                              | 4875  | 4846                          |  |  |  |  |  |
| Width (mirrors folded) (mm)                      | 1943                        | 1943   | 1943                              | 1943  | 1954                          |  |  |  |  |  |
| Wheelbase (mm)                                   | 2915                        | 2915   | 2915                              | 2915  | 2914                          |  |  |  |  |  |
| Track front/rear (mm)                            | 1628 / 1634                 | 1628 / 1634  | 1628 / 1634                       | 1628 / 1634   | 1669 / 1661                   |  |  |  |  |  |
| 4X4 CAPABILITY                                   |                             |  |                                   |   |                               |  |  |  |  |  |
| System   | Quadra-                     | -Trac II™  | Quadra-                           | Drive II®   | Quadra-Trac™ active on demand |  |  |  |  |  |
| Running ground clearance - front / rear (mm)     | 218 / 255                   | 218 / 255  | 216/231                           | 255/236   | 210                           |  |  |  |  |  |
| Approach / departure / breakover angle (degrees) | 26 /24 / 19                 | 26 /24 / 19  | 25/23/18                          | 19/23/19  | 18.45 / 21.9 / 17.84          |  |  |  |  |  |
| Max wading depth (mm)                            | 508                         | 508  | 508                               | 508   | N / A                         |  |  |  |  |  |
| Low range ratio                                  | 2.72:1                      | 2.72:1   | 2.72:1                            | 2.72:1  | N / A                         |  |  |  |  |  |
| WEIGHTS & CAPACITIES                             |                             |  |                                   |   |                               |  |  |  |  |  |
| Kerb weight max. (kg)                            | 2328                        | 2328   | 2328                              | 2328  | 2418                          |  |  |  |  |  |
| Gross vehicle weight (kg)                        | 2949                        | 2949   | 2949                              | 2949  | 2949                          |  |  |  |  |  |
| Max. payload (kg)                                | 621                         | 621  | 621                               | 621   | 531                           |  |  |  |  |  |
| Max towing weight - braked trailer (kg)          | 3500                        | 3500   | 3500                              | 2949  | 2949                          |  |  |  |  |  |
| Max towing weight - unbraked trailer (kg)        | 750                         | 750  | 750                               | 750   | 750                           |  |  |  |  |  |
| Fuel tank capacity (ltr)                         | 93.5                        | 93.5   | 93.5                              | 93.5  | 93.5                          |  |  |  |  |  |
| Cargo volume - seats up (ltr)                    | 782                         | 782  | 782                               | 782   | 782                           |  |  |  |  |  |
|  |                             |  |                                   |   |                               |  |  |  |  |  |

Cargo volume - seats down (ltr)

|                              | 3.0 CRD V6 LAKEDU (188 BND) | PLUS (247 Bhp)          | 3.UCRD V6 UVERLAND (24/ Bnp) | 3.UCKD V65UMMI I (24/BNP) | 6.4 VO HEMI SKI      |
|------------------------------|-----------------------------|-------------------------|------------------------------|---------------------------|----------------------|
| PERFORMANCE                  |                             |                         |                              |                           |                      |
| 0-62 mph (secs)              | 10.2                        | 8.2                     | 8.2                          | 8.2                       | 5.0                  |
| Max. speed (mph)             | 119                         | 126                     | 126                          | 126                       | 160                  |
| FUEL COMSUMPTION             |                             |                         |                              |                           |                      |
| EC combined mpg (l/100km)    | 37.7 (7.5)                  | 37.7 (7.5)              | 37.7 (7.5)                   | 37.7 (7.5)                | 20.2 (13.6)          |
| EC extra urban mpg (l/100km) | 43.5 (6.5)                  | 43.5 (6.5)              | 43.5 (6.5)                   | 43.5 (6.5)                | 28.0 (10.1)          |
| EC urban mpg (l/100km)       | 30.4 (9.3)                  | 30.4 (9.3)              | 30.4 (9.3)                   | 30.4 (9.3)                | 13.6 (20.7)          |
| EMISSIONS                    |                             |                         |                              |                           |                      |
| EU emissions standard        | EURO 5+                     | EURO 5+                 | EURO 5+                      | EURO 5+                   | EURO 6               |
| CO <sub>2</sub> (g/km)       | 198                         | 198                     | 198                          | 198                       | 327                  |
| SERVICE SOLUTIONS            |                             |                         |                              |                           |                      |
| Service schedules            | 12 months/ 12,500 miles     | 12 months/ 12,500 miles | 12 months/ 12,500 miles      | 12 months/ 12,500 miles   | 6 months/6,000 miles |
| Insurance group              | 36E                         | 40E (LTD)/41E (LTD+)    | 41E                          | 43A                       | 50A                  |

3.0 CRD V6 LIMITED & LIMITED

Fuel consumption and CO<sub>2</sub> figures are obtained for comparative purposes in accordance with EC directives/regulations and may not be representative of real-life driving conditions. Factors such as driving style, weather and road conditions may also have a significant effect on fuel consumption. For further information, please visit www.vca.gov.uk

| EQUIPMENT                                     | Laredo | Limited | Limited Plus | Overland | Summit | SRT |
|---|--------|---------|--------------|----------|--------|-----|
| SAFETY AND SECURITY                           |        |         |              |          |        |     |
| Electronic stability control                  | •      | •       | •            | •        | •      | •   |
| Hill start assist                             | •      | •       | •            | •        | •      | •   |
| Hill descent control                          | •      | •       | •            | •        | •      | -   |
| Trailer sway damping                          | •      | •       | •            | •        | •      | •   |
| Anti-lock 4-wheel disc performance brakes     | -      | -       | •            | •        | •      | -   |
| Anti-lock 4-wheel disc SRT performance brakes | -      | -       | -            | -        | -      | •   |
| Anti-lock 4-wheel disc HD brakes              | •      | •       | -            | -        | -      | -   |
| Advanced brake assist                         | -      | -       | -            | 0        | •      | •   |
| Rain brake support                            | •      | •       | •            | •        | •      | •   |
| Ready alert braking                           | •      | •       | •            | •        | •      | •   |
| Child seat upper tether anchorages            | •      | •       | •            | •        | •      | •   |
| Child seat anchor system-latch ready          | •      | •       | •            | •        | •      | •   |
| Drivers inflatable knee-bolster air bag       | •      | •       | •            | •        | •      | •   |
| Supplemental side air bags                    | •      | •       | •            | •        | •      | •   |
| Supplemental side curtain front/rear air bags | •      | •       | •            | •        | •      | •   |
| Supplemental front seat side air bags         | •      | •       | •            | •        | •      | •   |
| Active head restraints                        | •      | •       | •            | •        | ٠      | •   |
| Advanced multistage front air bags            | •      | •       | •            | •        | •      | •   |
| Thatcham security equipment                   | •      | ٠       | •            | ٠        | ٠      | •   |
| Forward collision warning plus                | -      | -       | -            | 0        | •      | •   |
| Sentry key theft deterrent system             | •      | •       | •            | •        | •      | •   |
| Keyless enter-n-go                            | •      | •       | •            | •        | •      | •   |
| Electronic steering column shaft lock         | •      | •       | •            | •        | •      | •   |
| Power locks                                   | •      | •       | •            | •        | •      | •   |
| Tyre pressure monitoring display              | •      | •       | •            | •        | •      | •   |
| Parkview(tm) rear back-up camera              | -      | •       | •            | •        | •      | •   |
| Parksense front/rear park assist system       | -      | •       | •            | •        | •      | •   |
|   |        |         |              |          |        |     |

#### POWERTRAIN AND 4X4 CAPABILITY

Blind spot and cross path detection

| 8-speed automatic transmission                  | • | • | • | • | • | • |
|---|---|---|---|---|---|---|
| Quadra-Trac™ active on demand 4wd               | - | - | - | - | - | • |
| Quadra-Trac II™ 4wd system                      | • | • | • | - | - | - |
| Quadra-Drive II® 4wd system                     | - | - | - | • | • | - |
| Electronic limited slip differential- rear axle | - | - | - | • | • | • |
| Selec-terrain™ system                           | • | • | • | • | • | - |

|                                |        |         | Plus         | -        |        |     |
|--------------------------------|--------|---------|--------------|----------|--------|-----|
|                                | Laredo | Limited | Limited Plus | Overland | Summit | SRT |
| Selec-trac® system             | -      | -       | -            | -        | -      | •   |
| Quadra-lift™ air suspension    | -      | -       | -            | •        | •      | -   |
| railer tow prep group          | -      | -       | -            | •        | •      | -   |
| Rear load-levelling suspension | -      | -       | -            | •        | •      | -   |
| active damping suspension      | -      | -       | -            | -        | -      | •   |
| Power rack and pinion steering | •      | •       | •            | •        | •      | -   |
| Performance tuned steering     | -      | -       | -            | -        | -      | •   |
| ligh performance suspension    | -      | -       | -            | -        | -      | •   |
| ports suspension               | -      | -       | •            | •        | •      | -   |
|                                |        |         |              |          |        |     |

#### EXTERIOR AND FUNCTIONALITIES

| Chrome door handles  | - | • | • | • | • | - |
|--|---|---|---|---|---|---|
| Body coloured door handles   | • | - | - | - | - | • |
| Chrome side roof rails   | • | • | • | • | • | - |
| Black roof molding   | - | - | - | - | - | • |
| Capless fuel filler  | • | • | • | • | • | • |
| Dual exhaust tips  | • | • | • | • | • | • |
| Power locking fuel cap door  | • | • | • | • | • | • |
| Deep tint sunscreen glass  | - | 0 | 0 | • | • | • |
| Dual-pane panoramic sunroof  | - | - | - | • | • | • |
| Power folding multi-functional mirrors                                       | • | - | - | - | - | - |
| Power folding multi-functional mirrors with mirror courtesy lamp and memory) | - | • | • | • | • | • |
| Led tail lamps   | • | • | • | • | • | • |
| Driver & passenger lower led lamps   | - | - | - | - | - | • |
| Front & rear interior led lamps  | • | • | • | • | • | • |
| Door courtesy lamps  | - | - | - | • | • | - |
| nterior removable/rechargeable lamp  | • | • | • | • | • | • |
| Premium fog lamps  | • | • | • | • | • | - |
| SRT premium fog lamps  | - | - | - | - | - | • |
| Automatic headlamps  | • | • | • | • | • | • |
| Adaptive Bi-Xenon hid headlamps  | - | - | - | - | • | • |
| Headlamp washer  | • | • | • | • | • | • |
| Automatic headlamp leveling system   | • | • | • | • | • | • |
| Auto high beam headlamp control (smartbeam)                                  | - | - | - | • | • | • |
| Bi-Xenon hid headlamps   | • | • | • | • | - |   |
|  |   |   |   |   |   |   |

|   | Laredo | Limited | Limited Plus | Overland | Summit | SRT |
|---|--------|---------|--------------|----------|--------|-----|
| LED daytime running headlamps                           | •      | •       | •            | •        | •      | -   |
| SRT led daytime running headlamps                       | -      | -       | -            | -        | -      | •   |
| Body coloured sill extension                            | -      | -       | -            | -        | -      | •   |
| Wheel flare extension                                   | -      | -       | -            | -        | -      | •   |
| Chrome grille   | -      | •       | •            | -        | -      | -   |
| Chrome grille with black honeycomb mesh                 | -      | -       | -            | •        | -      | -   |
| Body coloured SRT grille with black mesh                | -      | -       | -            | -        | -      | •   |
| Body coloured grille                                    | •      | -       | -            | -        | -      | -   |
| Chrome grille with chrome mesh & chrome fog lamp bezels | -      | -       | -            | -        | •      | -   |
| Body coloured shark fin antenna                         | •      | •       | •            | •        | •      | •   |

| INTERIOR AND FUNCTIONALITIES  |   |   |   |   |   |   |   |
|---|---|---|---|---|---|---|---|
| Ventilated front seats  | - | - | - | • | • | • |   |
| Power driver/passenger 4-way lumbar adjustments   | • | • |   | • | • | • |   |
| Rear 60/40 folding seat   | • | • | • | • | • | • |   |
| Cargo net   | - | - | - | • | • | - | ı |
| Cargo compartment cover   | • | • | • | • | • | • |   |
| Sports leather wrapped e-shift gear changer   | - | - | - | - | - | • |   |
| Leather wrapped e-shift gear changer  | • | • | • | • | • | - |   |
| Cloth seats   | • | - | - | - | - | - | ı |
| Premium leather trimmed seats   | - | • | • | - | - | - | ı |
| Nappa leather trimmed seats with edge welting and leather trimmed upper dash                              |   | - | - | • | - | - |   |
| Natura plus leather trimmed seats with leather trimmed upper dash and alcantara headliner & a-pillar trim | - | - | - | - | • | - |   |
| Sports nappa leather trimmed seats with preferred suede   | - | - | - | - | - | • |   |
| Power tailgate  | - | • | • | • | • | • |   |
| Radio/driver seat/mirrors memory  | - | • | • | • | • | • |   |
| Steering wheel mounted gear shift control   | • | • | • | • | • | • | ı |
| Sun visors with illumunating vanity mirrors   | • | • | • | • | • | • | ı |
| Rear view auto dimming mirror with microphone   | • | • | • | • | • | • |   |
| Climate control (auto temperature control (ATC) with dual zone climate control                            | • | • | • | • | • | • |   |
| Luxury front/rear floor mats with logo  | • | • | • | • | • | • |   |
| Illuminated cupholders  | ٠ | • | • | • | • | • | ı |

|  | Laredo | Limited | Limited Plus | Overland | Summit | SRT |
|--|--------|---------|--------------|----------|--------|-----|
| Heated steering wheel  | -      | •       | •            | ·        | ·      | •   |
| Steering wheel mounted audio controls  | •      | •       | •            | ·        | ·      | •   |
| Chrome pedals  | -      | -       | -            | -        | -      | •   |
| Leather wrapped instrument panel & centre armrest                                    | -      | -       | -            | •        | •      | •   |
| 7" thin film transistor (TFT) instrument cluster including speedometer               | ·      | •       | ٠            | ·        | ٠      | -   |
| SRT 7" thin film transistor (TFT) instrument cluster with performance display screen | -      | -       | -            | -        | -      | •   |
| Rain sensitive windscreen wipers   | •      | •       | •            | •        | •      | •   |
| Power front windows, 1-touch,up & down   | •      | •       | •            | •        | •      | •   |
| Power 8-way driver/passenger seats   | •      | -       | -            | -        | -      | -   |
| Power 8-way driver memory 8-way passenger seats                                      | -      | •       | •            | ·        | ·      | •   |
| Heated front seats   | -      | •       | •            | •        | •      | •   |
| Heated second row seats  | -      | •       | •            | •        | •      | •   |
| Primary speedometer  | ·      | •       | •            | •        | •      | -   |
| SRT primary speedometer  | -      | -       | -            | -        | -      | •   |
| Cruise control   | ·      | •       | •            | ·        | -      | -   |
| Enhanced adaptive cruise control   |        | -       | -            | 0        | ·      | •   |
| Power tilt/telescope steering column   | -      | •       | •            | ·        | ·      | •   |
| Tilt/telescope steering column   | Ŀ      | -       | -            | -        | -      | -   |
| Leather wrapped steering wheel   | ·      | •       | •            | -        | -      | -   |
| Wood/leather wrapped steering wheel  |        |         |              | •        | •      |     |
| SRT leather wrapped steering wheel   | -      | -       | -            | -        | -      | •   |

#### TECHNOLOGY

| Seat mounted rear DVD/Blu-Ray system                                | - | - | - | 0 | 0 | - |
|---|---|---|---|---|---|---|
| Electronic vehicle information centre (evic) with in 7" TFT display | • | • | • | • | · | ٠ |
| 19 speaker high performance audio                                   | - | - | - | - | • | • |
| 825 watt amplifier  | - | - | - | - | • | • |
| 6 speakers  | • | - | - | - | - | - |
| 9 amplified speakers with subwoofer                                 | - | • | • | • | - | - |
| 506 watt amplifier  | - | • | • | • | - | - |
| Uconnect voice command with bluetooth                               | • | • | • | • | • | • |
| Remote USB port   | • | • | • | • | • | • |
| Remote sd card slot   | • | • | • | • | • | • |
| Dual remote USB port - charge only                                  | - | • | • | • | • | • |

|   | Laredo | Limited | Limited Plus | Overland | Summit | SRT |
|---|--------|---------|--------------|----------|--------|-----|
| Remote single CD (in front centre armrest)                        | •      | •       | •            | •        | •      | •   |
| Jconnect 8.4" smartouch system with<br>M/MW/LW/DAB/BT             | •      | ٠       | -            | -        | -      | -   |
| Jconnect 8.4" smartouch navigation system<br>vith FM/MW/LW/DAB/BT | -      | -       | •            | •        | •      | •   |

#### WHEELS AND TYRES

| Run Flat Tyres  | - | - | - | - | - | • |
|---|---|---|---|---|---|---|
| Spare Tyre  | • | • | • | • | • | • |
| Steel Spare Wheel   | • | • | • | • | • | • |
| 265/50R20 BSW 3 Season Performance Tyres                  | - | - | • | • | • | - |
| 265/60R18 BSW All Terrain Tyres                           | • | • |   | - | - | - |
| 295/45ZR20 BSW 3 Season High Performance<br>Pirelli Tyres | - |   | - | - | - | • |
| 18" Alloy Wheels  | • | • | - | - | - | - |
| 20" Black Vapour Chrome SRT Alloy Wheels                  | - | - | - | - | - | • |
| 20" 5-Spoke Alloy Wheels                                  | - | - | • | • | - | - |
| 20" Double Spoke Alloy Wheels                             | - | - | - | - | • | - |

O Option will be available later in the year.



This brochure is a publication of Chrysler Group LLC. All product illustrations and specifications are based upon current information at the time of publication approval. Chrysler Group LLC reserves the right to make changes from time to time, without notice or obligation, in prices, specifications, colours, materials, and to change or discontinue models, which are considered necessary to the purpose of product improvement or for reasons of design and or marketing. Jeep, the Jeep grille, Go Anywhere, Do Anything, Grand Cherokee, HEMI, Laredo, Overland, Overland Summit, ParkView, Pentastar, Quadra-Drive, Quadra-Lift, Quadra-Trac I, Quadra-Trac II, Selec-Terrain, Selec-Track, Sentry Key, SRT, Trail Rated, and Uconnect are registered trademarks and MultiJet II and Selec-Speed are trademarks of Chrysler Group LLC. Alpine and the Alpine logo are registered trademarks of Alpine Electronics, Inc. All rights reserved. Bluetooth is a registered trademark of Bluetooth SIG, Inc. Blu-Ray Disc is a registered trademark of Blu-Ray Disc Association. Brembo is a registered trademark of Freni Brembo S.p.A. Harman Kardon logo is a registered trademark of Harman International Industries, Inc.

#### © 2013 Chrysler Group LLC. All rights reserved.

[1]No system, no matter how sophisticated, can repeal the laws of physics or overcome careless driving actions. Performance is limited by available traction, which snow, ice, and other conditions can affect. When the ESC warning lamp flashes, the driver needs to use less throttle and adapt speed and driving behaviour to prevailing road conditions. Always drive carefully, consistent with conditions. Always wear your seat belt. (2)ACC is a driver convenience system, not a substitute for active driver involvement. The driver must remain aware of traffic conditions and be prepared to use brakes to avoid collisions. (3) Do not attempt water fording unless depth is known to be less than 508 mm. Traversing water can cause damage that may not be covered by the new vehicle warranty. Always off-road responsibly in approved areas. (4)Phone must support Bluetooth Phone Book Access Profile (PBAP). (5)Always look before proceeding, electronic drive aid is not a substitute for conscientious driving. Always be aware of your surroundings. (6) Advanced Front Air Bags: Children 12 years old and younger should always ride buckled up in a rear seat. Infants in rear-facing child restraints should never ride in the front seat of a vehicle with a passenger front air bag. All occupants should always wear their lap and shoulder belts properly. (7)Always check visually for vehicles prior to changing lanes. (8) FCW system is solely an alert system for the front of the vehicle that does not take any actions to change vehicle dynamics to avoid a collision, not a substitute for active driver involvement. The driver must remain aware of traffic conditions and be prepared to use brakes to avoid collisions.